

| TOM BRAD | | | | JARED GOF | F | |
|--------------------|-----------------|--------|---|--------------------|-----------------|---------|
| 1ST QUARTER | PASSING YARDS | | | 1ST QUARTER | PASSING YARDS | |
| OVER | 60.5 | (-125) | | OVER | 54.5 | (-120) |
| UNDER | 60.5 | (-115) | | UNDER | 54.5 | (-120) |
| | | | | | | |
| 1st Quarter Pa | iss Completions | | M | 1st Quarter Pa | ass Completions | |
| OVER | 5.5 | (+100) | | OVER | 4.5 | (-105) |
| UNDER | 5.5 | (-140) | | UNDER | 4.5 | (-105) |
| | | | | | | |
| 1st Quarter Pa | iss Attempts | | | 1st Quarter Pa | ass Attempts | n - 11/ |
| OVER | 6.5 | (-120) | | OVER | 6.5 | (-105) |
| UNDER | 6.5 | (-120) | | UNDER | 6.5 | (-135) |
| | | | | | | |
| 1st Quarter TD |) passes | | | 1st Quarter TL |) passes | |
| OVER | 0.5 | (+105) | | OVER | 0.5 | (+170) |
| UNDER | 0.5 | (-145) | R | UNDER | 0.5 | (-250) |

| 1st Quarter IN | T's | | |
|----------------|-----|--------|--|
| OVER | 0.5 | (+500) | |
| UNDER | 0.5 | (+800) | |

| 1st Quarter Rushing Yards | | | | | |
|---------------------------|-----|--------|--|--|--|
| OVER | 0.5 | (-250) | | | |
| UNDER | 0.5 | (-400) | | | |

| 1st Quarter IN | T's | |
|----------------|-----|--------|
| OVER | 0.5 | (+500) |
| UNDER | 0.5 | (+800) |

| 1st Quarter Rushing Yards | | | | |
|---------------------------|-----|--------|--|--|
| OVER | 1.5 | (-120) | | |
| UNDER | 1.5 | (-120) | | |







| SONNY MICHEL | | | REX BURKHEAD | | |
|--------------------|-----------------|----------|---------------------|----------|----------|
| 1st Quarter Rushin | ıg Yards | | 1st Quarter Recepti | on | |
| OVER | 20.5 | (-120) | OVER | 0.5 | (-120) |
| UNDER | 20.5 | (-120) | UNDER | 0.5 | (-120) |
| 1at Owerter Desciu | ing Voudo | | | | ar Verde |
| 1st Quarter Receiv | | | 1st Quarter Rushing | | |
| OVER | 0.5 | (+200) | OVER | 10.5 | (-120) |
| UNDER | 0.5 | (-300) | UNDER | 10.5 | (-120) |
| 1st Quarter Recept | tion | | JAMES WHITE | | |
| | III X 24 | (.000) | 1st Quarter Rushing | ı Varde | 1 7 |
| OVER | 0.5 | (+200) | | | (100) |
| UNDER | 0.5 | (-300) | OVER | 6.5 | (-120) |
| | | | UNDER | 6.5 | (-120) |
| 1st Quarter Rushin | ig and Receivin | ıg Yards | | | |
| OVER | 21.5 | (-120) | 1st Quarter Receivi | ng Yards | |
| UNDER | 21.5 | (-120) | OVER | 10.5 | (-120) |
| UNDEN | C1.0 | | UNDER | 10.5 | (-120) |
| REX BURKHEAD | | | | | |
| 1et Auarter Ruchin | na Vordo | | 1et Auarter Recenti | nn | |

| 1st Quarter Rushing Yards | | | | |
|---------------------------|-----|--------|--|--|
| OVER | 6.5 | (-120) | | |
| UNDER | 6.5 | (-120) | | |

| 1st Quarter Receiving Yards | | | | | |
|-----------------------------|-----|--------|--|--|--|
| OVER | 3.5 | (-120) | | | |
| UNDER | 3.5 | (-120) | | | |

| 1st Quarter Reception | | | | |
|-----------------------|-----|--------|--|--|
| OVER | 1.5 | (+115) | | |
| UNDER | 1.5 | (-155) | | |

| 1st Quarter Rushing and Receiving Yards | | | | |
|---|------|--------|--|--|
| OVER | 17.5 | (-120) | | |
| UNDER | 17.5 | (-120) | | |







| OVER 17.5 (-120) UNDER 17.5 (-120) UNDER 17.5 (-120) Ist Quarter Receiving Yards OVER 0.5 (-300) Ist Quarter Receiving Yards OVER 12.5 (-120) UNDER 7.5 (-120) UNDER 12.5 (-120) UNDER 7.5 (-120) UNDER 12.5 (-120) UNDER 0.5 (-155) UNDER 12.5 (-120) UNDER 0.5 (-115) UNDER 15.5 (-120) UNDER 0.5 (-115) UNDER 15.5 (-120) UNDER 2.5.5 (-120) UNDER 15.5 (-120) UNDER 2.5.5 (-120) UNDER 1.5 (+105) UNDER 2.5.5 (-120) UNDER 1.5 (+145) Ist Quarter Rushing and Receiving Yards OVER 1.5 (+145) UNDER 12.5 (-120) UNDER 1.5 | TODD GURLEY | | | | CJ ANDERSON | | |
|--|------------------|--------------------|---------|-----|-----------------------|------------|----------|
| UNDER 17.5 (-120) Ist Quarter Receiving Yards Ist Quarter Rushing and Receiving Yards OVER 7.5 (-120) UNDER 0.5 (-120) UNDER 2.5.5 (-120) UNDER 2.5.5 (-120) UNDER 1.5 (-145) UNDER 1.5 | 1st Quarter Rush | ing Yards | | | 1st Quarter Receptior | | |
| Ist Quarter Receiving Yards Ist Quarter Rushing and Receiving Yards OVER 7.5 (-120) UNDER 7.5 (-120) Ist Quarter Reception OVER 12.5 (-120) OVER 0.5 (-155) UNDER 12.5 (-120) Ist Quarter Reception OVER 15.5 (-120) OVER 0.5 (-115) Ist Quarter Receiving Yards OVER 15.5 (-120) Ist Quarter Rushing and Receiving Yards OVER 15.5 (-120) UNDER 15.5 (-120) Ist Quarter Rushing and Receiving Yards OVER 15.5 (-120) UNDER 15.5 (-120) UNDER 25.5 (-120) UNDER 15.5 (-120) UNDER 25.5 (-120) UNDER 15.5 (+105) UNDER 25.5 (-120) UNDER 15.5 (+105) UNDER 12.5 (-120) UNDER 15.5 (+145) VER 12.5 (-120) UNDER 0.5 (+130) UNDER 12.5 (-120) | OVER | 17.5 | (-120) | | OVER | 0.5 | (+200) |
| OVER 7.5 (-120) UNDER 7.5 (-120) Ist Quarter Reception UNDER 12.5 (-120) Ist Quarter Reception UNDER 0.5 (-155) UNDER 0.5 (-155) UNDER 15.5 (-120) UNDER 0.5 (-155) UNDER 15.5 (-120) UNDER 0.5 (-115) UNDER 15.5 (-120) UNDER 0.5 (-120) UNDER 15.5 (-120) UNDER 25.5 (-120) UNDER 15.5 (-120) UNDER 25.5 (-120) UNDER 1.5 (+105) UNDER 25.5 (-120) UNDER 1.5 (+145) VER 12.5 (-120) UNDER 1.5 (+145) UNDER 12.5 (-120) UNDER 1.5 (+145) UNDER 12.5 (-120) UNDER 0.5 (+130) UNDER 12.5 (-120) UNDER 0.5 (+130) UNDER 0.5 | UNDER | 17.5 | (-120) | | UNDER | 0.5 | (-300) |
| OVER 7.5 (-120) UNDER 7.5 (-120) Ist Quarter Reception UNDER 12.5 (-120) Ist Quarter Reception UNDER 0.5 (-155) UNDER 0.5 (-155) UNDER 15.5 (-120) UNDER 0.5 (-155) UNDER 15.5 (-120) UNDER 0.5 (-115) UNDER 15.5 (-120) UNDER 0.5 (-120) UNDER 15.5 (-120) UNDER 25.5 (-120) UNDER 15.5 (-120) UNDER 25.5 (-120) UNDER 1.5 (+105) UNDER 25.5 (-120) UNDER 1.5 (+145) VER 12.5 (-120) UNDER 1.5 (+145) UNDER 12.5 (-120) UNDER 1.5 (+145) UNDER 12.5 (-120) UNDER 0.5 (+130) UNDER 12.5 (-120) UNDER 0.5 (+130) UNDER 0.5 | | | | | | | |
| UNDER 7.5 (-120) Ist Quarter Reception JULIAN EDELMAN OVER 0.5 (-155) UNDER 0.5 (-115) Ist Quarter Rushing and Receiving Yards OVER 15.5 OVER 25.5 (-120) Ist Quarter Rushing and Receiving Yards OVER 15.5 OVER 25.5 (-120) UNDER 1.5 (+105) UNDER 1.5 (+105) UNDER 1.5 (-145) PHILP DORSETT Ist Quarter Receiving Yards OVER OVER 12.5 (-120) OVER 6.5 UNDER 12.5 (-120) Ist Quarter Receiving Yards OVER OVER 0.5 (+130) UNDER 6.5 (+130) Ist Quarter Receiving Yards Ist Quarter Receiving Yards OVER 0.5 (| 1st Quarter Rece | iving Yards | | M | | nd Receivi | ng Yards |
| Ist Quarter Reception JULIAN EDELMAN OVER 0.5 (-155) UNDER 0.5 (-115) Ist Quarter Rushing and Receiving Yards OVER 15.5 (-120) Ist Quarter Rushing and Receiving Yards Ist Quarter Receiving Yards Ist Quarter Receiving Yards Ist Quarter Receiving Yards OVER 25.5 (-120) Ist Quarter Receiving Yards OVER 1.5 (+105) UNDER 25.5 (-120) Ist Quarter Receiving Yards OVER 1.5 (+105) UNDER 25.5 (-120) Ist Quarter Receiving Yards Ist Quarter Receiving Yards OVER 6.5 (+130) UNDER 12.5 (-120) Ist Quarter Receiving Yards Ist Quarter Receiving Yards OVER 6.5 (-170) Ist Quarter Receiving Yards 0.5 (+200) Ist Quarter Reception OVER 0.5 (+130) | | 7.5 | (-120) | | OVER | 12.5 | (-120) |
| Ist Quarter Receiving Yards Ist Quarter Receiving Yards OVER 0.5 (-115) Ist Quarter Rushing and Receiving Yards OVER 15.5 (-120) Ist Quarter Rushing and Receiving Yards Ist Quarter Receiving Yards Ist Quarter Receiving Yards Ist Quarter Receiving Yards OVER 25.5 (-120) Ist Quarter Receiving Yards OVER 1.5 (+105) UNDER 25.5 (-120) Ist Quarter Receiving Yards OVER 1.5 (+105) UNDER 12.5 (-120) Ist Quarter Receiving Yards Ist Quarter Receiving Yards OVER 6.5 (+130) Ist Quarter Receiving Yards 0.5 (+200) Ist Quarter Receiving Yards Ist Quarter Receiving Yards OVER 6.5 (+130) Ist Quarter Receiving Yards 0.5 (+200) Ist Quarter Receiving Yards Ist Quarter Receiving Yards Ist Quarter Receiving Yards Ist Quarter Receiving Yards | UNDER | 7.5 | (-120) | F _ | UNDER | 12.5 | (-120) |
| OVER 0.5 (-155) UNDER 0.5 (-115) 1st Quarter Rushing and Receiving Yards OVER 15.5 OVER 25.5 (-120) UNDER 1.5 (-145) VER 12.5 (-120) UNDER 12.5 (-120) UNDER 12.5 (-120) Ist Quarter Rushing Yards OVER 6.5 OVER 12.5 (-120) Ist Quarter Receiving Yards OVER 6.5 OVER 0.5 (-120) Ist Quarter Receiving Yards Ist Quarter Receiving Yards OVER 0.5 (-120) Ist Quarter Receiving Yards Ist Quarter Receiving Yards OVER 0.5 (-120) | 1st Ouarter Rece | ation | | | JULIAN EDELMAN | | |
| UNDER 0.5 (-115) 1st Quarter Rushing and Receiving Yards UNDER 15.5 (-120) 1st Quarter Rushing and Receiving Yards Ist Quarter Reception OVER 15.5 (-120) UNDER 25.5 (-120) Ist Quarter Reception OVER 1.5 (+105) UNDER 25.5 (-120) Ist Quarter Reception OVER 1.5 (+105) UNDER 25.5 (-120) INDER 1.5 (+105) UNDER 25.5 (-120) INDER 1.5 (+105) UNDER 12.5 (-120) Inter Receiving Yards Ist Quarter Receiving Yards OVER 6.5 (+130) UNDER 12.5 (-120) Ist Quarter Receiving Yards Is | | | (_155) | | 1st Quarter Receiving | Yards | |
| Ist Quarter Rushing and Receiving Yards UNDER 15.5 (-120) UNDER 25.5 (-120) Ist Quarter Reception OVER 1.5 (+105) UNDER 25.5 (-120) INDER 1.5 (+105) UNDER 25.5 (-120) Ist Quarter Reception OVER 1.5 (+105) Ist Quarter Rushing Yards Ist Quarter Receiving Yards Ist Quarter Receiving Yards OVER 6.5 (+130) Ist Quarter Receiving Yards OVER 0.5 (+200) Ist Quarter Reception OVER 0.5 (+130) | | | | | OVER | 15.5 | (-120) |
| Ist Quarter Rushing and Receiving YardsOVER25.5(-120)UNDER25.5(-120)CJ ANDERSONIst Quarter Rushing YardsIst Quarter Rushing YardsOVEROVER12.5(-120)UNDER12.5(-120)Ist Quarter Receiving YardsOVEROVER0.5(+200)Ist Quarter Receiving YardsIst Quarter Receiving YardsOVER0.5(+200)OVER0.5(+130)OVER0.5(+130) | UNDLII | UiU | (-110) | | UNDER | 15.5 | (-120) |
| OVER 25.5 (-120) UNDER 25.5 (-120) CJ ANDERSON Ist Quarter Rushing Yards UNDER OVER 12.5 (-120) Ist Quarter Rushing Yards PHILIP DORSETT OVER 12.5 (-120) UNDER 12.5 (-120) Ist Quarter Receiving Yards OVER 6.5 UNDER 12.5 (-120) Ist Quarter Receiving Yards OVER 6.5 OVER 12.5 (-120) Ist Quarter Receiving Yards Ist Quarter Receiving Yards OVER 0.5 (+200) Ist Quarter Receiving Yards Ist Quarter Reception OVER 0.5 (+30) | 1st Ouarter Rush | ning and Receiving | q Yards | | | | |
| UNDER 25.5 (-120) OVER 1.5 (+105) CJ ANDERSON Ist Quarter Rushing Yards UNDER 1.5 (-145) OVER 12.5 (-120) PHILIP DORSETT Ist Quarter Receiving Yards UNDER 12.5 (-120) OVER 6.5 (+130) UNDER 12.5 (-120) Ist Quarter Receiving Yards OVER 6.5 (+130) Ist Quarter Receiving Yards 0.5 (+200) Ist Quarter Reception OVER 0.5 (+130) | | | | | 1st Quarter Reception | | |
| CJ ANDERSONUNDER1.5(-145)1st Quarter Rushing YardsPHILIP DORSETT1st Quarter Receiving YardsOVER12.5(-120)OVER6.5(+130)UNDER12.5(-120)UNDER6.5(+130)1st Quarter Receiving YardsUNDER6.5(-170)1st Quarter Receiving YardsIst Quarter ReceiptionIst Quarter ReceiptionOVER0.5(+200)OVER0.5 | | | | | OVER | 1.5 | (+105) |
| PHILIP DORSETT1st Quarter Rushing Yards12.5(-120)UNDER12.5(-120)12.5(-120)1st Quarter Receiving Yards0VER6.5(+130)UNDER0.5(+200)1st Quarter Reception1st Quarter ReceptionOVER0.5(+200)0VER0.5(+130) | 11 | | | | UNDER | 1.5 | (-145) |
| OVER 12.5 (-120) UNDER 12.5 (-120) Ist Quarter Receiving Yards 0VER 6.5 (+130) Ist Quarter Receiving Yards 0VER 6.5 (-170) Ist Quarter Receiving Yards 1st Quarter Reception 0VER 0.5 (+130) | | | | 1 | PHILIP DORSETT | | |
| UNDER 12.5 (-120) 1st Quarter Receiving Yards UVER 6.5 (+130) 0VER 6.5 (-170) 1st Quarter Receiving Yards 1st Quarter Reception 0VER 0.5 (+200) 0VER 0.5 (+130) | | | (190) | | 1st Quarter Receiving | Yards | |
| Ist Quarter Receiving YardsUNDER6.5(-1/U)OVER0.5(+200)1st Quarter ReceptionOVER0.5(+130) | | | | | OVER | 6.5 | (+130) |
| 1st Quarter Receiving Yards1st Quarter ReceptionOVER0.5(+200)OVER0.5(+130) | UNDER | 12.5 | (-120) | | UNDER | 6.5 | (-170) |
| OVER 0.5 (+200) OVER 0.5 (+130) | 1st Auarter Rece | iving Yards | | 1 | 1et Augrtor Recontion | | |
| | | | (+200) | | | | (.100) |
| UNDER 0.5 (-300) UNDER 0.5 (-170) | | | | | | | |
| | UNDER | 0.5 | (-300) | | UNDER | 0.5 | (-170) |







| ROB GRONK | OWSKI | | BRA |
|----------------|---------------|--------|--------|
| 1st Quarter Re | ceiving Yards | | 1st Qu |
| OVER | 11.5 | (-120) | OV |
| UNDER | 11.5 | (-120) | UN |
| | | F | |
| 1st Quarter Re | | | 1st Qu |
| OVER | 1.5 | (+200) | OV |
| UNDER | 1.5 | (-300) | UN |
| CHRIS HOG/ | AN D | | TYLE |
| 1st Quarter Re | ceiving Yards | | 1st Qu |
| OVER | 7.5 | (-120) | OV |
| UNDER | 7.5 | (-120) | UN |
| | | | |
| 1st Quarter Re | ception | | 1st Qu |
| OVER | 0.5 | (+140) | OV |
| UNDER | 0.5 | (-180) | UN |
| ROBERT WO | ODS | | JOS |
| 1st Quarter Re | ceiving Yards | | 1st Qu |
| OVER | 15.5 | (-120) | OV |
| UNDER | 15.5 | (-120) | UN |
| 1st Quarter Re | ception | | 1st Qu |
| OVER | 1.5 | (+115) | OV |
| UNDER | 1.5 | (-155) | UN |

| BRANDIN C | OOKS | | |
|---------------|------------|------|---|
| st Quarter Re | eceiving Y | ards | |
| חערח | | 10 Г | 1 |

| OVER | 13.5 | (-120) | |
|-------|------|--------|--|
| UNDER | 13.5 | (-120) | |
| | | | |

| 1st Quarter Rec | ception | | |
|-----------------|---------------|--------|--|
| OVER | 1.5 | (+135) | |
| UNDER | 1.5 | (-175) | |
| TYLER HIGBE | E | | |
| 1st Quarter Rec | ceiving Yards | | |
| OVER | 2.5 | (+200) | |
| UNDER | 2.5 | (-300) | |
| | | | |
| 1st Quarter Rec | ception | | |
| OVER | 0.5 | (+200) | |
| UNDER | 0.5 | (-300) | |
| JOSH REYNO | ILDS | | |
| 1st Quarter Rec | ceiving Yards | | |
| OVER | 6.5 | (-120) | |
| UNDER | 6.5 | (-120) | |
| 1st Quarter Rec | ception | | |
| OVER | 0.5 | (+100) | |
| UNDER | 0.5 | (-140) | |
| | | | |





Super Bowl LIII – Alternate Spreads



| Alternate Point Spread | | | Alternate Point Spread | |
|------------------------|------------|------|------------------------|-----------|
| NEW ENGLAND | -13 +300 | | NEW ENGLAND | -9.5 +230 |
| LOS ANGELES | +13 -450 | | LOS ANGELES | +9.5 -305 |
| Alternate Point Spread | | | Alternate Point Spread | |
| NEW ENGLAND | -12.5 +280 | | NEW ENGLAND | -9 +225 |
| LOS ANGELES | +12.5 -405 | M | LOS ANGELES | +9.5 -300 |
| | | | | 0.0 000 |
| Alternate Point Spread | 10 .07 | T – | Alternate Point Spread | 0.5.005 |
| NEW ENGLAND | -12 +275 | | NEW ENGLAND | -8.5 +205 |
| LOS ANGELES | +11 -400 | 1, 7 | LOS ANGELES | +8.5 -280 |
| Alternate Point Spread | | | Alternate Point Spread | |
| NEW ENGLAND | -11.5 +270 | | NEW ENGLAND | -8 +200 |
| LOS ANGELES | +11.5 -395 | | LOS ANGELES | +8 -275 |
| Alternate Point Spread | | | Alternate Point Spread | |
| NEW ENGLAND | -11 +265 | RE | | -7.5 +195 |
| LOS ANGELES | | | LOS ANGELES | · · · |
| | +11 -390 | | | +7.5 -270 |
| Alternate Point Spread | | | Alternate Point Spread | |
| NEW ENGLAND | -10.5 +250 | | NEW ENGLAND | -7 +175 |
| LOS ANGELES | +10.5 -350 | | LOS ANGELES | +7 -250 |
| Alternate Point Spread | | | Alternate Point Spread | |
| NEW ENGLAND | -10 +240 | | NEW ENGLAND | -6,5 +160 |
| LOS ANGELES | +10 -330 | | LOS ANGELES | +6.5 -225 |
| | | | | |





Super Bowl LIII – Alternate Spreads



| NEW ENGLAND-6+150LOS ANGELES+6-200LOS ANGELES-4Alternate Point Spread-5.5+135NEW ENGLAND-5.5+135LOS ANGELES+5.5-185Alternate Point Spread-4.5+225LOS ANGELES+5.5+185Alternate Point Spread-4.5Alternate Point Spread-4.5 |
|--|
| Alternate Point SpreadAlternate Point SpreadNEW ENGLAND LOS ANGELES-5.5 +5.5 -185-185Alternate Point Spread-4.5 -4.5+160Alternate Point Spread-4.5 -4.5-4.5 +160 |
| NEW ENGLAND-5.5+135NEW ENGLAND+4.5-225LOS ANGELES+5.5-185LOS ANGELES-4.5+160Alternate Point SpreadAlternate Point SpreadAlternate Point Spread |
| NEW ENGLAND-5.5+135NEW ENGLAND+4.5-225LOS ANGELES+5.5-185LOS ANGELES-4.5+160Alternate Point SpreadAlternate Point SpreadAlternate Point Spread |
| LOS ANGELES +5.5 -185 LOS ANGELES -4.5 +160 Alternate Point Spread Alternate Point Spread |
| Alternate Point Spread |
| |
| |
| NEW ENGLAND -5 +130 NEW ENGLAND +5 -245 |
| LOS ANGELES +5 -180 LOS ANGELES -5 +170 |
| Alternate Point Spread |
| NEW ENGLAND -4.5 +125 NEW ENGLAND -4.5 +125 |
| LOS ANGELES +4.5 -175 LOS ANGELES +4.5 -175 |
| Alternate Point Spread |
| NEW ENGLAND -4 +120 R NEW ENGLAND +6 -275 |
| LOS ANGELES +4 -160 LOS ANGELES -6 +200 |
| |
| Alternate Point SpreadAlternate Point SpreadNEW ENGLAND-3.5+110NEW ENGLAND+6.5-300 |
| |
| LOS ANGELES +3.5 -150 LOS ANGELES -6.5 +225 |
| Alternate Point Spread Alternate Point Spread |
| NEW ENGLAND-3.5-200NEW ENGLAND+7-330 |
| LOS ANGELES -3.5 +150 LOS ANGELES -7 +240 |





Super Bowl LIII – Alternate Spreads



| Alternate Point Spread | | | | | |
|------------------------|-----------|--|--|--|--|
| NEW ENGLAND | +7.5 -350 | | | | |
| LOS ANGELES | -7.5 +250 | | | | |

| Alternate Point Spread | | | | |
|------------------------|---------|--|--|--|
| NEW ENGLAND | +8 -225 | | | |
| LOS ANGELES | -8 +275 | | | |

Super Bowl LIII – Alternate Totals

| Alternate Total | | | M | Alternate Total | | | |
|-----------------|------|----------------|-----|-----------------|---|------|------|
| OVER | 46.5 | -400 | | OVEF | } | 49 | -275 |
| UNDER | 46.5 | +275 | H – | UNDE | R | 49 | +200 |
| Alternate Total | | | | Alternate Total | _ | | |
| OVER | 47 | -350 | | OVEF | } | 49.5 | -270 |
| UNDER | 47 | +250 | | UNDE | R | 49.5 | +195 |
| Alternate Total | | | | Alternate Total | | | |
| OVER | 47.5 | -330 | | OVEF | } | 50 | -250 |
| UNDER | 47.5 | +240 | | UNDE | R | 50 | +175 |
| Alternate Total | | | RE | Alternate Total | | - | |
| OVER | 48 | -300 | | OVE | } | 50.5 | -245 |
| UNDER | 48 | +235 | | UNDE | R | 50.5 | +170 |
| Alternate Total | | | | Alternate Total | | | |
| OVER | 48.5 | -295 | | OVEF | } | 51 | -225 |
| UNDER | 48.5 | +220 | | UNDE | R | 51 | +160 |
| | A | lternate Total | | | | | |
| | | OVER | 51. | 5 -200 | | | |
| | | UNDER | 51. | 5 +150 | | | |





Super Bowi LIII – Alternate Totals



| Alternate Total | | | | Alternate Total | | |
|-----------------|-------|------|----|-----------------|-------|------|
| OVER | 52 | -195 | | OVER | 62 | +150 |
| UNDER | 52 | +145 | | UNDER | 62 | -200 |
| Alternate Total | | | | Alternate Total | | |
| OVER | 52.5 | -190 | | OVER | 62.5 | +155 |
| UNDER | 52.5 | +135 | H | UNDER | 62.5 | -205 |
| | υζιυ | | | | υμισ | 200 |
| Alternate Total | | | F. | Alternate Total | | |
| OVER | 53 | -175 | A | OVER | 63 | +160 |
| UNDER | 53 | +125 | | UNDER | 63 | -225 |
| Alternate Total | | | | Alternate Total | | |
| OVER | 53.5 | -170 | | OVER | 63.5 | +165 |
| UNDER | 53.5 | +120 | | UNDER | 63.5 | -230 |
| | | | | | | |
| Alternate Total | | | | Alternate Total | | |
| OVER | 54 | -150 | | OVER | 64 | +175 |
| UNDER | 54 | +110 | | UNDER | 64 | -250 |
| Alternate Total | | | 1 | Alternate Total | | |
| OVER | 54.5 | -145 | | OVER | 64.5 | +180 |
| UNDER | 54.5 | +190 | | UNDER | 64.5 | -255 |
| | 0 110 | | | | 0 110 | COO |
| Alternate Total | 01 5 | 1.45 | | Alternate Total | OF | 000 |
| OVER | 61.5 | +145 | | OVER | 65 | +200 |
| UNDER | 61.5 | -190 | | UNDER | 65 | -275 |
| | | | | | | |





Super Bowi LIII – Alternate Totals



| Alternate Total | | | |
|-----------------|------|------|---|
| OVER | 65.5 | +205 | |
| UNDER | 65.5 | -280 | |
| Alternate Total | | | |
| OVER | 66 | +225 | |
| UNDER | 66 | -300 | |
| Alternate Total | | | |
| OVER | 66.5 | +230 | |
| UNDER | 66.5 | -305 | |
| | 0010 | | Ť |
| Alternate Total | | | |
| OVER | 67 | +240 | |
| UNDER | 67 | -330 | |
| Alternets Tetal | | | |
| Alternate Total | | | |
| OVER | 67.5 | +245 | L |
| UNDER | 67.5 | -340 | |















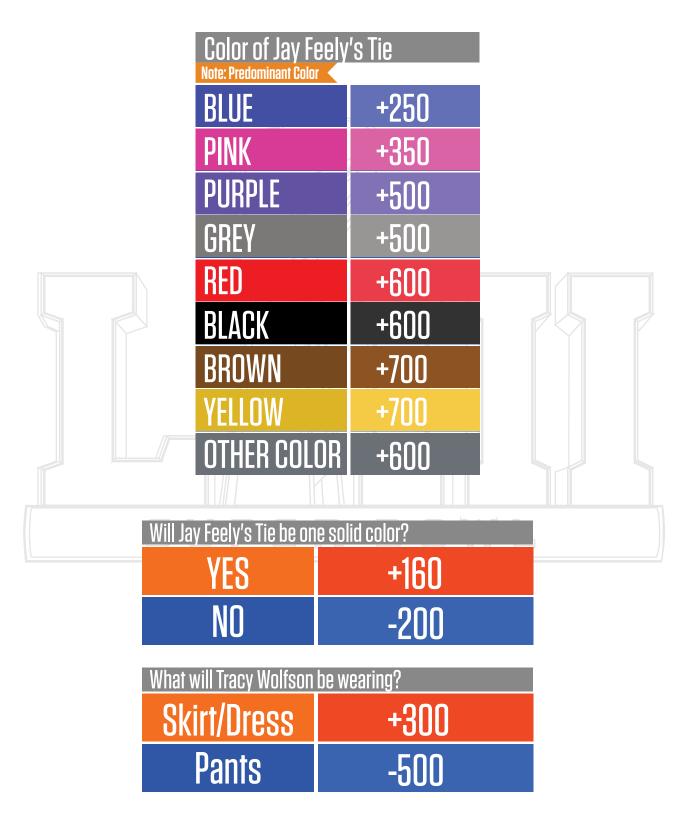
| | Color of Jim Nantz Note: Predominant Color | z's Tie | | |
|--|---|---------|----|--|
| | RED | +250 | | |
| | PINK | +350 | | |
| | PURPLE | +600 | | |
| | BLUE | +500 | | |
| | GREY | +600 | | |
| | black | +600 | | |
| | BROWN | +650 | | |
| | YELLOW | +700 | | |
| | OTHER COLOR | +600 | VL | |

| Will Jim Nantz's Tie be one solid color? | | | | |
|--|------|--|--|--|
| YES | +200 | | | |
| NO | -300 | | | |




















Super Bowl LIII – Field Goal Props



| Longest FG made | | | Total FG made by both teams (Ex | (act) |
|--------------------------------|------|---|----------------------------------|---------|
| NEW ENGLAND | -115 | | O FG MADE | +500 |
| LOS ANGELES | -115 | | 1 FG MADE | +650 |
| Total FG made by both teams | | | 2 FG MADE | +375 |
| OVER 2.5 | -275 | | 3 FG MADE | +280 |
| UNDER 2.5 | +200 | M | 4 FG MADE | +330 |
| Total FG made by both teams (3 | Way) | | 5 FG MADE | +500 |
| OVER 2 | -275 | | 6+ FG MADE | +475 |
| EXACTLY 2 | +375 | | Length of first made FG | |
| UNDER 2 | +500 | | O FG MADE | +500 |
| Total FG made by both teams | | | 1-22 YARDS | +800 |
| OVER 3.5 | +100 | | 23-29 YARDS | +250 |
| UNDER 3.5 | -140 | | 30-36 YARDS | +200 |
| Total FG made by both teams (3 | | | 37-43 YARDS | +300 |
| OVER 3 | +100 | | 44-49 YARDS | +350 |
| EXACTLY 3 | +280 | R | 50 OR MORE YAR | |
| UNDER 3 | +200 | | Total FG made by both teams - 1s | |
| Total FG made by both teams | | | OVER 0.5 | -450 |
| OVER 4.5 | +225 | | UNDER 0.5 | +325 |
| UNDER 4.5 | -300 | | Total FG made by both teams - 1s | st Half |
| Total FG made by both teams (3 | | | OVER 1.5 | +105 |
| OVER 3 | +225 | | UNDER 0.5 | -135 |
| EXACTLY 3 | +330 | | | |
| UNDER 3 | -140 | | | |

~~~~ / ~\_\_\_\_



## **Super Bowl LIII – Field Goal Props**



| Total FG made by both teams - 1  | st Half    |   | Total FG made by New England (   | Exact)     |
|----------------------------------|------------|---|----------------------------------|------------|
| <b>OVER 2.5</b>                  | +325       |   | O FG MADE                        | +400       |
| UNDER 2.5                        | -450       |   | 1 FG MADE                        | +200       |
| Total FG made by both teams - 1s | st Half    |   | 2 FG MADE                        | +220       |
| <b>OVER 2.5</b>                  | +325       |   | 3 FG MADE                        | +350       |
| UNDER 2.5                        | -450       | M | 4+ FG MADE                       | +650       |
| Total FG made by both teams - 1s | st quarter |   | Total FG made by Los Angeles     |            |
| <b>OVER 0.5</b>                  | -110       |   | OVER 0.5                         | -600       |
| UNDER 0.5                        | -120       |   | UNDER 0.5                        | +400       |
| Total FG made by New England     |            |   | Total FG made by Los Angeles     |            |
| <b>OVER 0.5</b>                  | -600       |   | OVER 0.5                         | -125       |
| UNDER 0.5                        | +400       |   | UNDER 0.5                        | +105       |
| Total FG made by New England     |            |   | Total FG made by Los Angeles     |            |
| OVER 0.5                         | -145       |   | <b>OVER 2.5</b>                  | +235       |
| UNDER 0.5                        | +115       |   | UNDER 2.5                        | -295       |
| Total FG made by New England     |            | R | Total FG made by Los Angeles - 1 | st Half    |
| <b>OVER 2.5</b>                  | +230       |   | OVER 0.5                         | -125       |
| UNDER 2.5                        | -290       |   | UNDER 0.5                        | +105       |
| Total FG made by New England -   |            |   | Total FG made by Los Angeles - 1 | st quarter |
| <b>OVER 0.5</b>                  | -145       |   | OVER 0.5                         | +235       |
| UNDER 0.5                        | +115       |   | UNDER 0.5                        | -295       |
| Total FG made by New England -   |            |   |                                  |            |
| <b>OVER 0.5</b>                  | +200       |   |                                  |            |
| UNDER 0.5                        | +260       |   |                                  |            |















## **SB First Half Player Props**



| TOM BRADY                 |              | TOM BRADY                         |             |
|---------------------------|--------------|-----------------------------------|-------------|
| 1st half Passing Yards    |              | 1st half Pass Attempts            |             |
| OVER                      | 139.5 (-125) | OVER                              | 14.5 (-120) |
| UNDER                     | 139.5 (-115) | UNDER                             | 14.5 (-120) |
| 1st half Pass Completions |              | 1st half TD passes                |             |
| OVER                      | 11.5 (-120)  | OVER                              | 0.5 (-200)  |
| UNDER                     | 11.5 (-120)  | UNDER                             | 0.5 (+150)  |
| 1st half Pass Attempts    |              | 1st half INT's                    |             |
| OVER                      | 16.5 (-120)  | OVER                              | 0.5 (+200)  |
| UNDER                     | 16.5 (-120)  | UNDER                             | 0.5 (-300)  |
| 1st half TD passes        |              | 1st half Rushing Yards            |             |
| OVER                      | 1.5 (+150)   | OVER                              | 3.5 (-120)  |
| UNDER                     | 1.5 (-200)   | UNDER                             | 3.5 (-120)  |
| 1st half INT's            |              |                                   |             |
| OVER                      | 0.5 (+200)   | SONNY MICHEL                      |             |
| UNDER                     | 0.5 (-300)   | OVER                              | 39.5 (-120) |
| 1st half Rushing Yards    |              | UNDER                             |             |
| OVER                      | 0.5 (+120)   | UNDEN<br>1st half Receiving Yards | 39.5 (-120) |
| UNDER                     | 0.5 (-160)   | OVER                              | 2.5 (-120)  |
| JARED GOFF                |              | UNDER                             | 2.5 (-120)  |
| 1st half Passing Yards    |              | 1st half Reception                |             |
| OVER                      | 122.5 (-120) | OVER                              | 0.5 (+125)  |
| UNDER                     | 122.5 (-120) | UNDER                             | 0.5 (-165)  |
| 1st half Pass Completions |              | 1st half Rushing and Receiving    |             |
| OVER                      | 9.5 (-120)   | OVER                              | 42.5 (-120  |
| UNDER                     | 9.5 (-120)   | UNDER                             | 42.5 (-120  |



## **SB First Half Player Props**



| REX BURKHEAD                     |                                      |     | TODD GURLEY                    |             |
|----------------------------------|--------------------------------------|-----|--------------------------------|-------------|
| 1st half Rushing Yards           |                                      |     | 1st half Rushing Yards         |             |
| OVER                             | 12.5 (-120)                          |     | OVER                           | 39.5 (-105) |
| UNDER                            | 12.5 (-120)                          |     | UNDER                          | 39.5 (-135) |
| 1st half Receiving Yards         |                                      |     | 1st half Receiving Yards       |             |
| OVER                             | 7.5 (-120)                           | - M | OVER                           | 17.5 (-120) |
| UNDER                            | 7.5 (-120)                           |     | UNDER                          | 17.5 (-120) |
| 1st half Reception               |                                      |     | 1st half Reception             |             |
| OVER                             | 0.5 (-250)                           |     | OVER                           | 1.5 (-160)  |
| UNDER                            | 0.5 (+170)                           |     | UNDER                          | 1.5 (+120)  |
| 1st half Rushing and Receiving \ | /ards                                |     | 1st half Rushing and Receiving | Yards       |
| OVER                             | 20.5 (-120)                          |     | OVER                           | 55.5 (-120) |
| UNDER                            | 20.5 (-120)                          |     | UNDER                          | 55.5 (-120) |
|                                  |                                      |     |                                |             |
| James White                      |                                      |     | CJANDERSON                     |             |
| 1st half Rushing Yards           |                                      |     | 1st half Rushing Yards         |             |
| OVER                             | 13.5 (-120)                          |     | OVER                           | 27.5 (-120) |
| UNDER                            | 13.5 (-120)                          | R   | UNDER                          | 27.5 (-120) |
|                                  |                                      |     | 1st half Receiving Yards       |             |
| OVER                             | 23.5 (-120)                          |     | OVER                           | 1.5 (-120)  |
| UNDER                            | 23.5 (-120)                          |     | UNDER                          | 1.5 (-120)  |
| 1st half Reception               |                                      |     | 1st half Reception             |             |
| OVER                             | 3 (+100)                             |     | OVER                           | 0.5 (+100)  |
| UNDER                            | 3 (-140)                             |     | UNDER                          | 0.5 (-140)  |
| 1st half Rushing and Receiving \ | 1st half Rushing and Receiving Yards |     | 1st half Rushing and Receiving |             |
| OVER                             | 37.5 (-120)                          |     | OVER                           | 27.5 (-120) |
| UNDER                            | 37.5 (-120)                          |     | UNDER                          | 27.5 (-120) |



## **SB First Half Player Props**

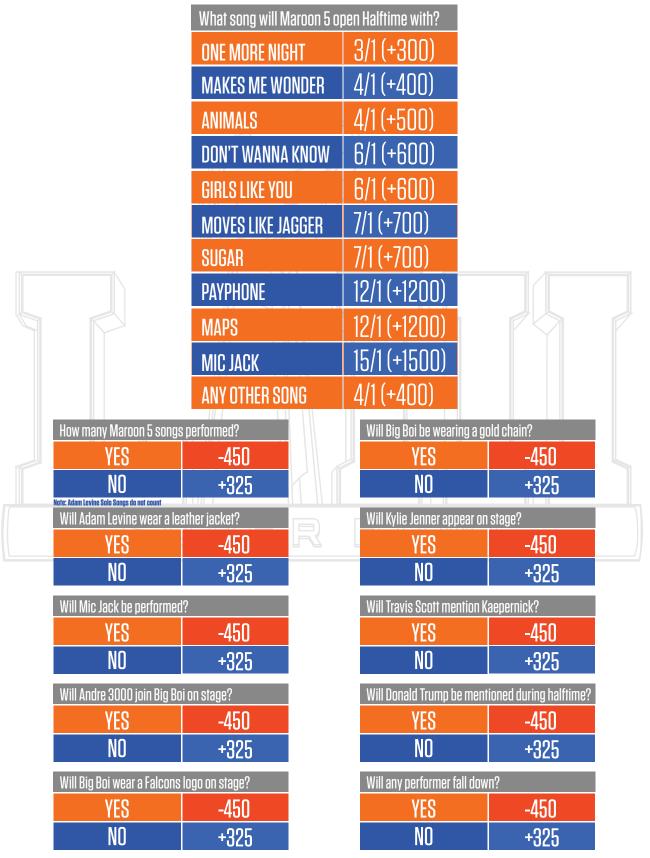


| JULIAN EDELMAN     ROBERT WOODS       1st half Receiving Yards     Ist half Receiving Yards       OVER     34.5 (-120)       UNDER     34.5 (-120)       UNDER     34.5 (-120)       OVER     34.5 (-120)       UNDER     34.5 (-120)       UNDER     3 (-120)       Brandin Receiving Yards     Ist half Receiving Yards       OVER     1.5 (-120)       UNDER     1.5 (-170)       ROB GRONKKOWSKI     Ist half Receiving Yards       OVER     2.5 (-120)       UNDER     2.5 (-120)       UNDER     2.5 (-120)       Ist half Receiving Yards     Ist half Receiving Yards       OVER     2 (+105)       UNDER     2 (-145)       UNDER     2                                                          |    |                         |             |    |                          |             |
|--------------------------------------------------------------------------------------------------------------------------------------------------------------------------------------------------------------------------------------------------------------------------------------------------------------------------------------------------------------------------------------------------------------------------------------------------------------------------------------------------------------------------------------------------------------------------------------------------------------------------------------------------------------------------------------------------------------------------------------------------------------------------------------------------------------------------------------------------------------------------------------------------------------------------------------------|----|-------------------------|-------------|----|--------------------------|-------------|
| OVER     34.5 (-120)       UNDER     34.5 (-120)       UNDER     34.5 (-120)       Ist half Reception     0VER       OVER     3 (-120)       UNDER     14.5 (-120)       UNDER     14.5 (-120)       UNDER     15 (-170)       OVER     15 (-170)       UNDER     15 (-170)       UNDER     2 (-140)       UNDER     2 (-140)       UNDER     2 (-145)       UNDER     0.5 (-105)       UNDER     0.                                                                                                                                                |    |                         |             |    |                          |             |
| UNDER     34.5 (-120)       1st half Reception     Ist half Reception       OVER     3 (-120)       UNDER     2.5 (-130)       UNDER     3 (-120)       PHILP DORSETT     BRANOIN COOKS       Ist half Receiving Yards     Ist half Receiving Yards       OVER     14.5 (-120)       UNDER     14.5 (-120)       UNDER     15 (-170)       Ist half Receiving Yards     OVER       Ist half Receiving Yards     OVER       OVER     2.5 (-140)       Ist half Receiving Yards     OVER       OVER     2.5 (-120)       UNDER     2.5 (-120)                                                                          | 18 |                         |             |    |                          |             |
| Ist half Reception     Ist half Reception       OVER     3 (-120)       UNDER     3 (-120)       UNDER     3 (-120)       PHILP DORSETT     BRANDIN COOKS       Ist half Receiving Yards     Ist half Receiving Yards       OVER     14.5 (-120)       UNDER     14.5 (-120)       UNDER     14.5 (-120)       UNDER     14.5 (-120)       UNDER     15 (+130)       UNDER     1.5 (+130)       UNDER     1.5 (+130)       UNDER     1.5 (+100)       UNDER     1.5 (+100)       UNDER     2.5 (+100)       UNDER     2.5 (+100)       UNDER     2.5 (+100)       UNDER     2.5 (+120)       UNDER     2.5 (-120)       Ist half Receiving Yards     0VER       UNDER     2 (+105)                                                                                       |    |                         |             |    |                          |             |
| OVER     3 (-120)     OVER     2.5 (-130)       UNDER     3 (-120)     UNDER     2.5 (-110)       PHILIP DORSETT     BRANDIN COOKS     Ist half Receiving Yards     Ist half Receiving Yards       OVER     14.5 (-120)     UNDER     30.5 (-120)       UNDER     14.5 (-120)     UNDER     30.5 (-120)       UNDER     14.5 (-120)     UNDER     30.5 (-120)       UNDER     15 (-170)     UNDER     30.5 (-120)       UNDER     1.5 (-170)     UNDER     2.5 (-140)       NOB GRONKOWSKI     VER     2.5 (-120)     UNDER       UNDER     2.3.5 (-120)     UNDER     8.5 (-120)       UNDER     23.5 (-120)     UNDER     8.5 (-120)       UNDER     23.5 (-120)     UNDER     8.5 (-120)       UNDER     2.5 (-105)     UNDER     8.5 (-120)       UNDER     2 (+105)     UNDER     0.5 (-105)       UNDER     2 (-145)     UNDER     0.5 (-135)       UNDER     2 (-145)     UNDER     0.5 (-135)       UNDER     13t half Receiving Y |    | UNDER                   | 34.5 (-120) |    | UNDER                    | 34.5 (-120) |
| UNDER   3 (-120)   UNDER   2.5 (-110)     PHILIP DORSETT   BRANDIN COOKS   Ist half Receiving Yards     OVER   14.5 (-120)   OVER   30.5 (-120)     UNDER   14.5 (-120)   UNDER   30.5 (-120)     UNDER   14.5 (-120)   UNDER   30.5 (-120)     UNDER   1.5 (+130)   UNDER   30.5 (-120)     UNDER   1.5 (+130)   UNDER   2.5 (+100)     UNDER   1.5 (-170)   UNDER   2.5 (+100)     UNDER   1.5 (-170)   UNDER   2.5 (-140)     Rob GRONKOWSKI   Ist half Receiving Yards   Ist half Receiving Yards   Ist half Receiving Yards     OVER   23.5 (-120)   UNDER   8.5 (-120)     UNDER   2.5 (-120)   UNDER   8.5 (-120)     UNDER   2.5 (-120)   Ist half Receiving Yards   Ist half Receiving Yards     OVER   2 (+105)   OVER   0.5 (-105)     UNDER   2 (-145)   OVER   0.5 (-135)     UNDER   2 (-145)   JOSH REVNOLOS   Ist half Receiving Yards                                                                                     | 18 | st half Reception       |             |    | 1st half Reception       |             |
| PHILIP DORSETTIst half Receiving YardsOVER14.5 (-120)UNDER14.5 (-120)UNDER14.5 (-120)Ist half ReceptionOVEROVER1.5 (+130)UNDER1.5 (+130)UNDER1.5 (-170)BB GRONKOWSKIIst half Receiving YardsOVER2.3.5 (-120)UNDER2.5 (-140)Rob GRONKOWSKIIst half Receiving YardsOVER2.3.5 (-120)UNDER2.3.5 (-120)UNDER2.5 (-120)UNDER0.5 (-105)UNDER0.5 (-135)UNDER0.5 (-135)UNDER1.5 half Receiving Yards                                                                                                                                                                                                                                                                  |    | OVER                    | 3 (-120)    | 1P | OVER                     | 2.5 (-130)  |
| Ist half Receiving Yards     Ist half Receiving Yards       OVER     14.5 (-120)       UNDER     14.5 (-120)       Ist half Receiving Yards     OVER       OVER     1.5 (-120)       Ist half Receiving Yards     OVER       OVER     1.5 (+130)       UNDER     1.5 (-170)       Ist half Receiving Yards     OVER       Ist half Receiving Yards     OVER       Ist half Receiving Yards     OVER       OVER     2.5 (-140)       Ist half Receiving Yards     Ist half Receiving Yards       OVER     2.3.5 (-120)       UNDER     2.3.5 (-120)       UNDER     2.3.5 (-120)       UNDER     2.5 (-120)       UNDER     2.5 (-120)       UNDER     2.5 (-120)       UNDER     2.5 (-120)       Ist half Reception     UNDER       OVER     2 (+105)       UNDER     2 (-145)       UNDER     0.5 (-135)       UNDER     0.5 (-135)       UNDER     1st half Receiving Yards                                                             |    | UNDER                   | 3 (-120)    | A  | UNDER                    | 2.5 (-110)  |
| OVER     14.5 (-120)       UNDER     14.5 (-120)       Ist half Reception     30.5 (-120)       OVER     1.5 (-120)       Ist half Reception     0VER       OVER     1.5 (+130)       UNDER     1.5 (-170)       ROB GRONKOWSKI     0VER       Ist half Receiving Yards     0VER       OVER     23.5 (-120)       UNDER     8.5 (-120)       UNDER     23.5 (-120)       UNDER     8.5 (-120)       UNDER     0.5 (-105)       UNDER     2 (-145)       UNDER     0.5 (-105)       UNDER     0.5 (-135)       UNDER     0.5 (-135)       UNDER     1st half Receiving Yards                                                                                                                                                            | Р  | PHILIP DORSETT          |             |    | BRANDIN COOKS            |             |
| UNDER   14.5 (-120)     1st half Reception   Ist half Reception     OVER   1.5 (+130)     UNDER   1.5 (+130)     UNDER   1.5 (-170)     ROB GRONKOWSKI   UNDER     1st half Receiving Yards   UNDER     OVER   23.5 (-120)     UNDER   25.5 (-120)     UNDER   8.5 (-120)     UNDER   2.5 (-120)     Ist half Reception   0VER     OVER   0.5 (-105)     UNDER   0.5 (-105)     UNDER   0.5 (-135)     UNDER   0.5 (-135)     UNDER   0.5 (-135)     UNDER   1st half Receiving Yards                                                                                                                                                                                                                              | 18 | st half Receiving Yards |             | /  | 1st half Receiving Yards |             |
| Ist half ReceptionIst half ReceptionOVER1.5 (+130)UNDER1.5 (-170)ROB GRONKOWSKIIst half Receiving YardsIst half Receiving YardsIst half Receiving YardsOVER23.5 (-120)UNDER23.5 (-120)UNDER23.5 (-120)UNDER23.5 (-120)UNDER23.5 (-120)UNDER25 (-135)UNDER25 (-135)UNDER15t half Receiving YardsIst half Receiving Yards15t half Receiving Yards                                                                                                                                                                                                                                                                                                                                                                                                      | m  | OVER                    | 14.5 (-120) |    | OVER                     | 30.5 (-120) |
| Ist half ReceptionIst half ReceptionOVER1.5 (+130)UNDER1.5 (-170)ROB GRONKOWSKIIst half Receiving YardsIst half Receiving YardsIst half Receiving YardsOVER23.5 (-120)UNDER23.5 (-120)UNDER23.5 (-120)UNDER23.5 (-120)UNDER23.5 (-120)UNDER25 (-120)UNDER25 (-120)UNDER25 (-120)UNDER25 (-120)UNDER25 (-120)UNDER25 (-120)UNDER2 (-145)UNDER2 (-145)UNDER0.5 (-135)UNDER2 (-145)UNDER1st half Receiving Yards                                                                                                                                                                                                                                                                                                                                                                                                                                                                                                                              |    | UNDER                   | 14,5 (-120) |    | UNDER                    | 30.5 (-120) |
| UNDER1.5 (-170)UNDER2.5 (-140)ROB GRONKOWSKIIst half Receiving YardsTYLER HIGBEEIst half Receiving YardsOVER23.5 (-120)OVER8.5 (-120)UNDER23.5 (-120)UNDER8.5 (-120)UNDER23.5 (-120)UNDER8.5 (-120)Ist half Reception0VER2 (-145)0VEROVER2 (-145)OVER0.5 (-105)UNDER2 (-145)JOSH REYNOLDSIst half Receiving Yards                                                                                                                                                                                                                                                                                                                                                                                                                                                                                                                                                                                                                          | 1s | st half Reception       |             | K  | 1st half Reception       |             |
| ROB GRONKOWSKI1st half Receiving YardsOVER23.5 (-120)UNDER23.5 (-120)UNDER23.5 (-120)Ist half ReceptionUNDEROVER2 (+105)UNDER2 (-145)UNDER2 (-145)UNDER2 (-145)Ist half Receiving Yards                                                                                                                                                                                                                                                                                                                                                                                                                                                                                                                                                                                                                                                                                                                                                    |    | OVER                    | 1.5 (+130)  |    | OVER                     | 2.5 (+100)  |
| ROB GRONKOWSKI1st half Receiving YardsOVER23.5 (-120)UNDER23.5 (-120)UNDER23.5 (-120)Ist half ReceptionUNDEROVER2 (+105)UNDER2 (-145)UNDER2 (-145)UNDER2 (-145)Ist half Receiving Yards                                                                                                                                                                                                                                                                                                                                                                                                                                                                                                                                                                                                                                                                                                                                                    |    | UNDER                   | 1.5 (-170)  |    | UNDER                    | 2.5 (-140)  |
| Ist half Receiving YardsIst half Receiving YardsOVER23.5 (-120)UNDER23.5 (-120)Ist half ReceptionUNDEROVER2 (+105)UNDER2 (-145)UNDER2 (-145)UNDER0.5 (-135)UNDER1st half Receiving Yards                                                                                                                                                                                                                                                                                                                                                                                                                                                                                                                                                                                                                                                                                                                                                   | R  | ROB GRONKOWSKI          |             |    | TYLER HIGBEE             |             |
| UNDER   23.5 (-120)     1st half Reception   1st half Reception     OVER   2 (+105)     UNDER   2 (-145)     UNDER   2 (-145)     UNDER   0.5 (-105)     UNDER   2 (-145)     UNDER   0.5 (-135)     UNDER   1st half Receiving Yards                                                                                                                                                                                                                                                                                                                                                                                                                                                                                                                                                                                                                                                                                                      |    |                         |             |    | 1st half Receiving Yards |             |
| 1st half Reception1st half ReceptionOVER2 (+105)OVER0.5 (-105)UNDER2 (-145)UNDER0.5 (-135)CHRIS HOGANJOSH REYNOLDS1st half Receiving Yards1st half Receiving Yards                                                                                                                                                                                                                                                                                                                                                                                                                                                                                                                                                                                                                                                                                                                                                                         |    | OVER                    | 23.5 (-120) |    | OVER                     | 8.5 (-120)  |
| 1st half Reception1st half ReceptionOVER2 (+105)OVER0.5 (-105)UNDER2 (-145)UNDER0.5 (-135)CHRIS HOGANJOSH REYNOLDS1st half Receiving Yards1st half Receiving Yards                                                                                                                                                                                                                                                                                                                                                                                                                                                                                                                                                                                                                                                                                                                                                                         | Γ" | UNDER                   | 23.5 (-120) |    | UNDER                    | 8.5 (-120)  |
| UNDER2 (-145)UNDER0.5 (-135)CHRIS HOGANJOSH REYNOLDS1st half Receiving Yards1st half Receiving Yards                                                                                                                                                                                                                                                                                                                                                                                                                                                                                                                                                                                                                                                                                                                                                                                                                                       | 1s | st half Reception       |             | Z  | 1st half Reception       |             |
| CHRIS HOGAN JOSH REYNOLDS   1st half Receiving Yards 1st half Receiving Yards                                                                                                                                                                                                                                                                                                                                                                                                                                                                                                                                                                                                                                                                                                                                                                                                                                                              |    | OVER                    | 2 (+105)    |    | OVER                     | 0.5 (-105)  |
| CHRIS HOGAN JOSH REYNOLDS   1st half Receiving Yards 1st half Receiving Yards                                                                                                                                                                                                                                                                                                                                                                                                                                                                                                                                                                                                                                                                                                                                                                                                                                                              |    | UNDER                   | 2 (-145)    |    | UNDER                    | 0.5 (-135)  |
| 1st half Receiving Yards                                                                                                                                                                                                                                                                                                                                                                                                                                                                                                                                                                                                                                                                                                                                                                                                                                                                                                                   | C  | CHRIS HOGAN             |             | I  | JOSH REYNOLDS            |             |
| OVER 16.5 (-120) OVER 16.5 (-120)                                                                                                                                                                                                                                                                                                                                                                                                                                                                                                                                                                                                                                                                                                                                                                                                                                                                                                          | 18 | st half Receiving Yards |             |    |                          |             |
|                                                                                                                                                                                                                                                                                                                                                                                                                                                                                                                                                                                                                                                                                                                                                                                                                                                                                                                                            |    | OVER                    | 16.5 (-120) |    | OVER                     | 16.5 (-120) |
| UNDER 16.5 (-120) UNDER 16.5 (-120)                                                                                                                                                                                                                                                                                                                                                                                                                                                                                                                                                                                                                                                                                                                                                                                                                                                                                                        |    | UNDER                   | 16.5 (-120) |    | UNDER                    | 16.5 (-120) |
| 1st half Reception 1st half Reception                                                                                                                                                                                                                                                                                                                                                                                                                                                                                                                                                                                                                                                                                                                                                                                                                                                                                                      | 18 |                         |             |    |                          |             |
| OVER 1.5 (+130) OVER 1.5 (+105)                                                                                                                                                                                                                                                                                                                                                                                                                                                                                                                                                                                                                                                                                                                                                                                                                                                                                                            |    | OVER                    | 1.5 (+130)  |    | OVER                     | 1.5 (+105)  |
| UNDER 1.5 (-170) UNDER 1.5 (-145)                                                                                                                                                                                                                                                                                                                                                                                                                                                                                                                                                                                                                                                                                                                                                                                                                                                                                                          |    | UNDER                   |             |    | UNDER                    |             |













#### Historical Matchups Super Bowl XXXVI vs Super Bowl LIII

| Most Passing Yards            |             |
|-------------------------------|-------------|
| TOM BRADY XXXVI (145 YDS)     | +174.5 -120 |
| TOM BRADY LIII                | -174.5 -110 |
| Most Pass Completions         |             |
| TOM BRADY XXXVI (16 CMP)      | +11.5-120   |
| TOM BRADY LIII                | -11.5 -110  |
| Most Pass Attempts            |             |
| TOM BRADY XXXVI (27 ATT)      | +10.5 -115  |
| TOM BRADY LIII                | -10.5 -115  |
| Most Touchdown Passes         |             |
| TOM BRADY XXXVI (1 TD)        | +1.5 -110   |
| TOM BRADY LIII                | +1.5 -120   |
| Most Passing Yards            |             |
| KURT WARNER XXXVI (365 YDS)   | -74.5-115   |
| JARED GOFF LIII               | +74.5 -115  |
| Most Pass Completions         |             |
| KURT WARNER XXXVI (28 CMP)    | -4.5 -110   |
| JARED GOFF LIII               | +4.5-120    |
| Most Pass Attempts            |             |
| KURT WARNER XXXVI (44 ATT)    | -8.5 -120   |
| JARED GOFF LIII               | +8.5-110    |
| Most Touchdown Passes         |             |
| KURT WARNER XXXVI (1 TD)      | +1.5 -140   |
| JARED GOFF LIII               | -1.5 +110   |
| Most Rushing Yards            |             |
| ANTOWAIN SMITH XXXVI (92 YDS) | -19.5-115   |
| SONY MICHEL LIII              | +19.5 -115  |

| Most Rushing Yards          |                        |
|-----------------------------|------------------------|
| MARSHALL FAULK XXXVI (76 YD | <sup>s)</sup> +5.5-130 |
| TODD GURLEY LIII            | -5.5 +100              |
| Most Receptions             |                        |
| TROY BROWN XXXVI (6 REC)    | +1.5 -130              |
| JULIAN EDELMAN LIII         | -1.5 +100              |
| Most Receiving Yards        |                        |
| TROY BROWN XXXVI (89 YDS)   | -9.5 -105              |
| JULIAN EDELMAN LIII         | +9.5-125               |
| Most Receptions             |                        |
| RICKY PROEHL XXXVI (3 REC)  | +3.5-130               |
| ROBERT WOODS LIII           | -3.5 +100              |
| Most Receiving Yards        |                        |
| RICKY PROEHL XXXVI (71 YDS) | +9.5-115               |
| ROBERT WOODS LIII           | -9.5 -115              |
| Most Receptions             |                        |
| ISAAC BRUCE XXXVI (5 REC)   | +0.5-125               |
| BRANDIN COOKS LIII          | -0.5 +105              |
| Most Receiving Yards        |                        |
| ISAAC BRUCE XXXVI (56 YDS)  | +21.5 -115             |
| BRANDIN COOKS LIII          | -21.5 -115             |
| Most Receptions             |                        |
| TORRY HOLT XXXVI (5 REC)    | -1.5 -120              |
| JOSH REYNOLDS LIII          | +1.5 -110              |
| Most Rushing Yards          |                        |
| TORRY HOLT XXXVI (49 YDS)   | -10.5 -115             |
| JOSH REYNOLDS LIII          | +10.5 -115             |







| How long will it take to sing the | Anthem?               | What will Gladys be wearing for   | Anthem?          |
|-----------------------------------|-----------------------|-----------------------------------|------------------|
| Over 1 min 43 sec                 | 10/11 (-110)          | Skirk/Dress                       | 4/6 (-150)       |
| Under 1 min 43 sec                | 10/11 (-110)          | Pants/Shorts/Leggings             | 6/5 (+120)       |
| Length of time from music star    | t to first note sung? | Will Gladys use to sing?          |                  |
| Over 5.5 seconds                  | 5/6 (-120)            | Microphone                        | 1/10 (-1000)     |
| Under 5.5 seconds                 | 5/6 (-120)            | Headset                           | 6/1 (+600)       |
| Length of time of "Brave"         |                       | Will Gladys be joined by a Pianis | t?               |
| Over 4.5 seconds                  | 5/6 (-120)            | Yes                               | 1/2 (-200)       |
| Under 4.5 seconds                 | 5/6 (-120)            | No                                | 8/5 (+160)       |
| Will Gladys forget a word?        |                       | Will any scoring drive take less  | time than Anthem |
| Yes                               | 4/1 (+400)            | Yes                               | 6/5 (+120)       |
| No                                | 1/7 (-700)            | No                                | 4/6 (-150)       |
|                                   |                       |                                   |                  |
|                                   | Predominant Colo      | r of Gladys' Outfit               |                  |
|                                   | BLACK                 | 3/1 (+300)                        |                  |
|                                   | WHITE                 | 3/1(+300)                         |                  |
|                                   | RED                   | 4/1 (+400)                        |                  |
|                                   | PURPLE                | 8/1 (+800)                        |                  |
|                                   | GOLD                  | 8/1 (+800)                        |                  |
|                                   | ORANGE                | 8/1 (+800)                        |                  |
|                                   | GREEN                 | 8/1 (+800)                        |                  |
|                                   | YELLOW                | 8/1 (+800)                        |                  |
|                                   | <b>OTHER COLOR</b>    | 5/1 (+500)                        |                  |





#### Super Bowl 53 – New England Patriots vs LA Rams

#### **Player Props Patriots**

| <br>                        |                   |                    |  |
|-----------------------------|-------------------|--------------------|--|
| TOM BRADY                   |                   |                    |  |
| Pass Yards                  | Over 319.5 (-115) | Under 319.5 (-115) |  |
| Pass Completions            | Over 27.5 (-115)  | Under 27.5 (-115)  |  |
| Pass Attempts               | Over 37.5 (-115)  | Under 37.5 (-115)  |  |
| Pass Td's                   | Over 2.5 (-105)   | Under 2.5 (-125)   |  |
| Total INT's                 | Over 0.5 (+125)   | Under 0.5 (-155)   |  |
| Rush Yards                  | Over 2.5 (-115)   | Under 2.5 (-115)   |  |
|                             |                   |                    |  |
| SONNY MICHEL                |                   |                    |  |
| Rushing Yards               | Over 69.5 (-125)  | Under 69.5 (-105)  |  |
| Receptions                  | Over 0.5 (-175)   | Under 0.5 (+135)   |  |
| Receiving Yards             | Over 5.5 (-115)   | Under 5.5 (-115    |  |
| Rushing and Receiving Yards | Over 75.5 (-115)  | Under 75.5 (-115)  |  |
| REX BURKHEAD                |                   |                    |  |
| Rushing Yards               | Over 23.5 (-115)  | Under 23.5 (-115)  |  |
| Receptions                  | Over 2 (-135)     | Under 2 (+105)     |  |
| Receiving Yards             | Over 17.5 (-125)  | Under 17.5 (-105)  |  |
| Rushing and Receiving Yards | Over 41.5 (-115)  | Under 41.5 (-115)  |  |
|                             |                   |                    |  |
| JAMES WHITE                 |                   |                    |  |
| Rushing Yards               | Over 25.5 (-115)  | Under 25.5 (-115)  |  |
| Receptions                  | Over 6 (-115)     | Under 6 (-115)     |  |
| Receiving Yards             | Over 45.5 (-115)  | Under 45.5 (-115)  |  |
| Rushing and Receiving Yards | Over 71.5 (-115)  | Under 71.5 (-115)  |  |
| JULIAN EDELMAN              |                   |                    |  |
| Receiving Yards             | Over 79.5 (-115)  | Under 79.5 (-115)  |  |
| Receptions                  | Over 7 (-115)     | Under 7 (-115)     |  |
|                             |                   |                    |  |
| PHILIP DORSETT              |                   |                    |  |
| Receiving Yards             | Over 32.5 (-115)  | Under 32.5 (-115)  |  |
| Receptions                  | Over 3 (-105)     | Under 3 (-125)     |  |
|                             |                   |                    |  |





### Super Bowl 53 – New England Patriots vs LA Rams



| Rob Gronkowski                                                                                                                                                                                           |                                                                                                                                                                                                      |                                                                                                                                               |
|----------------------------------------------------------------------------------------------------------------------------------------------------------------------------------------------------------|------------------------------------------------------------------------------------------------------------------------------------------------------------------------------------------------------|-----------------------------------------------------------------------------------------------------------------------------------------------|
| Receiving Yards                                                                                                                                                                                          | Over 47.5 (-125)                                                                                                                                                                                     | Under 47.5 (-105)                                                                                                                             |
| Receptions                                                                                                                                                                                               | Over 4 (-105)                                                                                                                                                                                        | Under 4 (-125)                                                                                                                                |
| Chris Hogan                                                                                                                                                                                              |                                                                                                                                                                                                      |                                                                                                                                               |
| Receiving Yards                                                                                                                                                                                          | Over 37.5 (-115)                                                                                                                                                                                     | Under 37.5 (-115)                                                                                                                             |
| Receptions                                                                                                                                                                                               | Over 2.5 (-135)                                                                                                                                                                                      | Under 2.5 (+105)                                                                                                                              |
| Kyle Van Noy                                                                                                                                                                                             |                                                                                                                                                                                                      |                                                                                                                                               |
| Total Tackles and Assists                                                                                                                                                                                | Over 5.5 (-135)                                                                                                                                                                                      | Under 5.5 (+105)                                                                                                                              |
| Patrick Chung                                                                                                                                                                                            |                                                                                                                                                                                                      |                                                                                                                                               |
| Total Tackles and Assists                                                                                                                                                                                | Over 5.5 (-125)                                                                                                                                                                                      | Under 5.5 (-105)                                                                                                                              |
|                                                                                                                                                                                                          |                                                                                                                                                                                                      |                                                                                                                                               |
| Devin McCourty                                                                                                                                                                                           |                                                                                                                                                                                                      |                                                                                                                                               |
| Total Tackles and Assists                                                                                                                                                                                | Over 5 (-125)                                                                                                                                                                                        | Under 5 (-105)                                                                                                                                |
|                                                                                                                                                                                                          | Over 5 (-125)                                                                                                                                                                                        | Under 5 (-105)                                                                                                                                |
| Total Tackles and Assists<br>er Props RAMS                                                                                                                                                               | Over 5 (-125)<br>Over 290.5 (-115)                                                                                                                                                                   | Under 5 (-105)<br>Under 290.5 (-115)                                                                                                          |
| Total Tackles and Assists<br>er Props RAMS<br>JARED GOFF                                                                                                                                                 |                                                                                                                                                                                                      |                                                                                                                                               |
| Total Tackles and Assists<br>er Props RAMS<br>JARED GOFF<br>Pass Yards                                                                                                                                   | Over 290.5 (-115)                                                                                                                                                                                    | Under 290.5 (-115)                                                                                                                            |
| Total Tackles and Assists<br>er Props RAMS<br>JARED GOFF<br>Pass Yards<br>Pass Completions                                                                                                               | Over 290.5 (-115)<br>Over 23.5 (-115)                                                                                                                                                                | Under 290.5 (-115)<br>Under 23.5 (-115)                                                                                                       |
| Total Tackles and AssistsEr Props RAMSJARED GOFFPass YardsPass CompletionsPass AttemptsPass Td'sTotal INT's                                                                                              | Over 290.5 (-115)       Over 23.5 (-115)       Over 35.5 (-115)       Over 2 (-115)       Over 0.5 (-115)                                                                                            | Under 290.5 (-115)<br>Under 23.5 (-115)<br>Under 35.5 (-115)<br>Under 35.5 (-115)<br>Under 2 (-115)<br>Under 0.5 (-115)                       |
| Total Tackles and Assists<br>er Props RAMS<br>JARED GOFF<br>Pass Yards<br>Pass Completions<br>Pass Attempts<br>Pass Td's                                                                                 | Over 290.5 (-115)<br>Over 23.5 (-115)<br>Over 35.5 (-115)<br>Over 35.5 (-115)<br>Over 2 (-115)                                                                                                       | Under 290.5 (-115)<br>Under 23.5 (-115)<br>Under 35.5 (-115)<br>Under 35.5 (-115)<br>Under 2 (-115)                                           |
| Total Tackles and AssistsEr Props RAMSJARED GOFFPass YardsPass CompletionsPass AttemptsPass Td'sTotal INT's                                                                                              | Over 290.5 (-115)       Over 23.5 (-115)       Over 35.5 (-115)       Over 2 (-115)       Over 0.5 (-115)                                                                                            | Under 290.5 (-115)<br>Under 23.5 (-115)<br>Under 35.5 (-115)<br>Under 35.5 (-115)<br>Under 2 (-115)<br>Under 0.5 (-115)                       |
| Total Tackles and Assists<br>er Props RAMS<br>JARED GOFF<br>Pass Yards<br>Pass Completions<br>Pass Attempts<br>Pass Td's<br>Total INT's<br>Rush Yards                                                    | Over 290.5 (-115)       Over 23.5 (-115)       Over 35.5 (-115)       Over 2 (-115)       Over 0.5 (-115)                                                                                            | Under 290.5 (-115)<br>Under 23.5 (-115)<br>Under 35.5 (-115)<br>Under 35.5 (-115)<br>Under 2 (-115)<br>Under 0.5 (-115)                       |
| Total Tackles and Assists     Total Tackles and Assists     JARED GOFF     JARED GOFF     Pass Yards     Pass Completions     Pass Attempts     Pass Td's     Total INT's     Rush Yards     Todd Gurley | Over 290.5 (-115)       Over 23.5 (-115)       Over 35.5 (-115)       Over 2 (-115)       Over 0.5 (-115)       Over 8.5 (-115)                                                                      | Under 290.5 (-115)<br>Under 23.5 (-115)<br>Under 35.5 (-115)<br>Under 35.5 (-115)<br>Under 0.5 (-115)<br>Under 0.5 (-115)<br>Under 8.5 (-115) |
| Total Tackles and Assists     Er Props RAMS     JARED GOFF     Pass Yards     Pass Completions     Pass Attempts     Pass Td's     Total INT's     Rush Yards     Todd Gurley     Rushing Yards          | Over 290.5 (-115)       Over 23.5 (-115)       Over 35.5 (-115)       Over 2 (-115)       Over 0.5 (-115)       Over 8.5 (-115)       Over 85.5 (-115)       Over 85.5 (-115)       Over 39.5 (-115) | Under 290.5 (-115)<br>Under 23.5 (-115)<br>Under 35.5 (-115)<br>Under 2 (-115)<br>Under 0.5 (-115)<br>Under 8.5 (-115)<br>Under 8.5 (-115)    |





#### Super Bowl 53 – New England Patriots vs LA Rams

#### **Player Props RAMS**







| Most Passing Yards              |       |  |
|---------------------------------|-------|--|
| Tom Brady                       | -170  |  |
| Jared Goff                      | +130  |  |
|                                 |       |  |
| Most Rushing Yards              |       |  |
| Sony Michel                     | -120  |  |
| Todd Gurley                     | -120  |  |
| Most Rushing Yards              |       |  |
| Julian Edelman (NE)             | +350  |  |
| Rob Gronkowski (NE)             | +400  |  |
| James White (NE)                | +400  |  |
| Philip Dorsett (NE)             | +800  |  |
| Todd Gurley (LAR)               | +750  |  |
| Robert Woods (LAR)              | +350  |  |
| Brandin Cooks (LAR)             | +350  |  |
| Josh Reynolds (LAR)             | +800  |  |
| Gerald Everett (LAR)            | +1000 |  |
|                                 |       |  |
| First TD Scorer                 |       |  |
| Sonny Michel (NE)               | +450  |  |
| Julian Edelman (NE)             | +900  |  |
| James White (NE)                | +900  |  |
| Rob Gronkowski (NE)             | +900  |  |
| Rex Burkhead (NE)               | +1400 |  |
| Chris Hogan (NE)                | +2000 |  |
| Philip Dorsett (NE)             | +2500 |  |
| Cordarrelle Patterson (NE)      | +3300 |  |
| James Develin (NE)              | +3800 |  |
| Tom Brady (NE) Rushing TD       | +5000 |  |
| Patriots D or Special Team (NE) | +3300 |  |
| No TD Scorer                    | +7500 |  |

| First TD Scorer                   |       |  |
|-----------------------------------|-------|--|
| Todd Gurley (LAR)                 | +450  |  |
| Robert Woods (LAR)                | +700  |  |
| Brandin Cooks (LAR)               | +700  |  |
| CJ Anderson (LAR)                 | +1000 |  |
| Josh Reynolds (LAR)               | +2200 |  |
| Gerald Everett (LAR)              | +2800 |  |
| Rams D or Special Team (LAR)      | +3300 |  |
| Tyler Higbee (LAR)                | +4000 |  |
| Jared Goff (Rams) Rush TD         | +5000 |  |
| KhaDarel Hodge (LAR)              | +5000 |  |
| Player to Score First Patriots TD |       |  |
| Sonny Michel (NE)                 | +200  |  |
| Julian Edelman (NE)               | +300  |  |
| James White (NE)                  | +400  |  |
| Rob Gronkowski (NE)               | +400  |  |
| Rex Burkhead (NE)                 | +700  |  |
| Chris Hogan (NE)                  | +900  |  |
| Philip Dorsett (NE)               | +1000 |  |
| Cordarrelle Patterson (NE)        | +1600 |  |
| James Develin (NE)                | +2000 |  |
| Tom Brady (NE) Rushing TD         | +3000 |  |
| Patriots D or Special Team (NE)   | +2000 |  |
| No TD Scorer                      | +2500 |  |

| Player to Score First Rams TD |      |
|-------------------------------|------|
| Todd Gurley (LAR)             | +225 |
| Robert Woods (LAR)            | +300 |
| Brandin Cooks (LAR)           | +300 |
| CJ Anderson (LAR)             | +300 |





| First TD Scorer                             |                |   |  |
|---------------------------------------------|----------------|---|--|
|                                             | +900           |   |  |
| Josh Reynolds (LAR)<br>Gerald Everett (LAR) | +1200          |   |  |
| Rams D or Special Team (LAR)                | +1200          |   |  |
| Tyler Higbee (LAR)                          | +1400<br>+1400 |   |  |
| Jared Goff (Rams)                           | +1400<br>+2000 |   |  |
|                                             |                |   |  |
| KhaDarel Hodge (LAR)                        | +2000<br>+2500 |   |  |
| No TD (NE)                                  | +2000          |   |  |
| Anytime TD scorer                           |                |   |  |
| Sonny Michel (NE)                           | -190           |   |  |
| Julian Edelman (NE)                         | -125           |   |  |
| James White (NE)                            | -125           |   |  |
| Rob Gronkowski (NE)                         | +115           |   |  |
| Rex Burkhead (NE)                           | +200           |   |  |
| Chris Hogan (NE)                            | +250           |   |  |
| Philip Dorsett (NE)                         | +300           |   |  |
| Cordarrelle Patterson (NE)                  | +375           |   |  |
| James Develin (NE)                          | +600           |   |  |
| Tom Brady (NE) Rushing TD                   | +800           |   |  |
| Patriots D or Special Team (NE)             | +350           |   |  |
| Todd Gurley (LAR)                           | -200           |   |  |
| Robert Woods (LAR)                          | -125           |   |  |
| Brandin Cooks (LAR)                         | -125           |   |  |
| CJ Anderson (LAR)                           | -115           |   |  |
| Josh Reynolds (LAR)                         | +250           |   |  |
| Gerald Everett (LAR)                        | +300           |   |  |
| Rams D or Special Team (LAR)                | +300           |   |  |
| Tyler Higbee (LAR)                          | +500           |   |  |
| Jared Goff (Rams) Rush TD                   | +600           |   |  |
| KhaDvarel Hodge (LAR)                       | +1200          |   |  |
| No aaTD                                     | +7500          |   |  |
|                                             |                | - |  |

ODDS MAY CHANGE AT ANY TIME. ONLY THE ODDS AVAILABLE ON MYBOOKIE.AG WILL COUNT FOR WAGERING PURPOSES

## Super Bowl LIII – TD Props

| Longest TD Scored                  |        |
|------------------------------------|--------|
| Over 45.5 Yards                    | -120   |
| Under 45.5 Yards                   | -120   |
| Shortest TD Scored                 |        |
| Over 1.5 Yards                     | +100   |
| Under 1.5 Yards                    | -140   |
| Total TD scored by both teams      |        |
| Over 5.5                           | -225   |
| Under 5.5                          | +160   |
| Total TD scored by both teams (3 W | (ay)   |
| Over 7                             | +160   |
| Exactly 7                          | +425   |
| Under 7                            | -120   |
| Total TD scored by both teams      |        |
| Over 7.5                           | +160   |
| Under 7.5                          | -225   |
| Total TD scored by both teams (3 W |        |
| Over 8                             | +260   |
| Exactly 8                          | +600   |
| Under 8                            | -225   |
| Total TD scorezd by both teams (Ex | act)   |
| O TD scored                        | +10000 |
| 1 TD scored                        | +5000  |
| 2 TD scored                        | +2500  |
| 3 TD scored                        | +1100  |
| 4 TD scored                        | +700   |

| Total TD scorezd by both teams (Exa      | act)   |  |  |  |
|------------------------------------------|--------|--|--|--|
| 5 TD scored                              | +450   |  |  |  |
| 6 TD scored                              | +450   |  |  |  |
| 7 TD scored                              | +425   |  |  |  |
| 8 TD scored                              | +600   |  |  |  |
| 9 TD scored                              | +700   |  |  |  |
| 10+ TD scored                            | +475   |  |  |  |
| Yardage of 1st TD Scored                 |        |  |  |  |
| O TD scored                              | +10000 |  |  |  |
| O Yard TD                                | +5000  |  |  |  |
| 1-7 Yard TD                              | +135   |  |  |  |
| 8-15 Yard TD                             | +165   |  |  |  |
| 16-25 Yard TD                            | +250   |  |  |  |
| 26-39 Yard TD                            | +500   |  |  |  |
| 40-v59 Yard TD                           | +800   |  |  |  |
| 60-79 Yard TD                            | +2000  |  |  |  |
| 80-95 Yard TD                            | +2500  |  |  |  |
| 96+ Yard TD                              | +4000  |  |  |  |
| Total TD scored by both teams (1st H     | lalf)  |  |  |  |
| Over 2.5                                 | -250   |  |  |  |
| Under 2.5                                | +175   |  |  |  |
| Total TD scored by both teams (1H 3 Way) |        |  |  |  |
| Over 2                                   | -250   |  |  |  |
| Exactly 2                                | +330   |  |  |  |
| Under 2                                  | +500   |  |  |  |





#### Super Bowl LIII – TD Props

Total TD scored by both teams (1st Half)

| Over 3.5                                 | +100  |     |
|------------------------------------------|-------|-----|
| Under 3.5                                | -140  |     |
| Total TD scored by both teams (1H 3      | cWay) |     |
| Over 3                                   | +100  |     |
| Exactly 3                                | +300  |     |
| Under 3                                  | +175  |     |
| Total TD scored by both teams (1st l     | lalf) |     |
| Over 4.5                                 | +250  |     |
| Under 4.5                                | -350  |     |
| Total TD scored by both teams (1H 3      | Way)  |     |
| Over 4                                   | +250  |     |
| Exactly 4                                | +320  |     |
| Under 4                                  | -140  |     |
| Total TD scored by both teams (1H Exact) |       |     |
| O TD scored                              | +2200 | T I |
| 1 TD scored                              | +650  |     |
| 2 TD scored                              | +325  |     |
| 3 TD scored                              | +300  |     |
| 4 TD scored                              | +325  |     |
| 5 TD scored                              | +550  |     |
| 6 TD scored                              | +1000 |     |
| 7+ TD scored                             | +1200 |     |

| Total TD scored by both teams (1st quarter) |      |  |  |  |
|---------------------------------------------|------|--|--|--|
| Over 1.5                                    | +125 |  |  |  |
| Under 1.5                                   | -165 |  |  |  |
| Total TD scored by both teams (1Q 3         | Way) |  |  |  |
| Over1                                       | +125 |  |  |  |
| Exactly 1                                   | +160 |  |  |  |
| Under 1                                     | +280 |  |  |  |
| Total TD scored by New England              |      |  |  |  |
| Over 2.5                                    | -250 |  |  |  |
| Under 2.5                                   | +175 |  |  |  |
| Total TD scored by New England (3           | Way) |  |  |  |
| Over 2                                      | -250 |  |  |  |
| Exactly 2                                   | +350 |  |  |  |
| Under 2                                     | +500 |  |  |  |
| Total TD scored by New England              |      |  |  |  |
| Over 3.5                                    | +100 |  |  |  |
| Under 3.5                                   | -140 |  |  |  |
| Total TD scored by New England (3           | Way) |  |  |  |
| Over 3                                      | +100 |  |  |  |
| Exactly 3                                   | +300 |  |  |  |
| Under 3                                     | +175 |  |  |  |
| Total TD scored by New England              |      |  |  |  |
| Over 4.5                                    | +240 |  |  |  |
| Under 4.5                                   | -330 |  |  |  |







## Super Bowl LIII – TD Props



| Total TD scored by New England (3         | Way)       |  |  |  |
|-------------------------------------------|------------|--|--|--|
| Over 4                                    | +240       |  |  |  |
| Exactly 4                                 | +320       |  |  |  |
| Under 4                                   | -140       |  |  |  |
| Total TD scored by New England (Ex        | act)       |  |  |  |
| O TD scored                               | +2200      |  |  |  |
| 1 TD scored                               | +650       |  |  |  |
| 2 TD scored                               | +350       |  |  |  |
| 3 TD scored                               | +300       |  |  |  |
| 4 TD scored                               | +325       |  |  |  |
| 5 TD scored                               | +550       |  |  |  |
| 6+ TD scored                              | +500       |  |  |  |
| Total TD scored by New England (1st Half) |            |  |  |  |
| Over 1.5                                  | -140       |  |  |  |
| Under 1.5                                 | +100       |  |  |  |
| Total TD scored by New England (1H        | 3 Way)     |  |  |  |
| Over 2                                    | +225       |  |  |  |
| Exactly 2                                 | +225       |  |  |  |
| Under 2                                   | +100       |  |  |  |
| Total TD scored by New England (1s        | t quarter) |  |  |  |
| Over 0.5                                  | -140       |  |  |  |
| Under 0.5                                 | +100       |  |  |  |
| Total TD scored by New England (1q 3 Way) |            |  |  |  |
| Over 1                                    | +425       |  |  |  |
| Exactly 1                                 | +140       |  |  |  |
| Under 1                                   | +100       |  |  |  |

| Total TD scored by Los Angeles      |      |  |  |  |
|-------------------------------------|------|--|--|--|
| Over 2.5                            | -200 |  |  |  |
| Under 2.5 +150                      |      |  |  |  |
| Total TD scored by New England (3   | Way) |  |  |  |
| Over 2                              | -200 |  |  |  |
| Exactly 2                           | +300 |  |  |  |
| Under 2                             | +425 |  |  |  |
| Total TD scored by Los Angeles      |      |  |  |  |
| Over 3.5                            | +120 |  |  |  |
| Under 3.5                           | -160 |  |  |  |
| Total TD scored by Los Angeles (3 V | Vay) |  |  |  |
| Over 3                              | +120 |  |  |  |
| Exactly 3                           | +300 |  |  |  |
| Under 3                             | +150 |  |  |  |
| Total TD scored by Los Angeles      |      |  |  |  |
| Over 4.5                            | +275 |  |  |  |
| Under 4.5                           | -400 |  |  |  |
| Total TD scored by Los Angeles (3 V | Vay) |  |  |  |
| Over 4                              | +275 |  |  |  |
| Exactly 4                           | +350 |  |  |  |
| Under 4                             | -160 |  |  |  |
| Total TD scored by Los Angeles      |      |  |  |  |
| Over 3.5                            | +120 |  |  |  |
| Under 3.5                           | -160 |  |  |  |







| Total TD scored by Los Angeles (Exa | act)     |       |
|-------------------------------------|----------|-------|
| O TD scored                         | +2200    |       |
| 1 TD scored                         | +600     |       |
| 2 TD scored                         | +300     |       |
| 3 TD scored                         | +300     |       |
| 4 TD scored                         | +350     |       |
| 5 TD scored                         | +600     |       |
| 6+ TD scored                        | +650     |       |
| Total TD scored by Los Angeles (1st | Half)    |       |
| Over 1.5                            | -120     |       |
| Under 1.5                           | -120     |       |
| Total TD scored by Los Angeles (1H  | 3 Way)   |       |
| Over 1                              | -120     |       |
| Exactly 1                           | +180     |       |
| Under 1                             | +375     |       |
| Total TD scored by Los Angeles (1st | quarter) |       |
| Over 0.5                            | -110     | RBOWL |
| Under 0.5                           | -120     |       |
| Total TD scored by Los Angeles (1q  |          |       |
| Over 1                              | +600     |       |
| Exactly 1                           | +140     |       |
| Under 1                             | -125     |       |





# **SB Player Props**



| Most Receiving Yards |      |                      |      |
|----------------------|------|----------------------|------|
| Julian Edelman (NE)  | -120 | Philip Dorsett (NE)  | -175 |
| Robert Woods (LAR)   | -120 | Tyler Higbee (LAR)   | +135 |
|                      |      |                      |      |
| Julian Edelman (NE)  | -130 | Philip Dorsett (NE)  | +125 |
| Brandin Cooks (LAR)  | -110 | Josh Reynolds (LAR)  | -165 |
|                      | 000  |                      | .050 |
| Julian Edelman (NE)  | -800 | Philip Dorsett (NE)  | +250 |
| Tyler Higbee (LAR)   | +425 | Rob Gronkowski (NE)  | -400 |
| Julian Edelman (NE)  | -500 | Philip Dorsett (NE)  | +125 |
|                      |      |                      |      |
| Josh Reynolds (LAR)  | +300 | Chris Hogan (NE)     | -165 |
| Julian Edelman (NE)  | -600 | Rob Gronkowski (NE)  | +200 |
| Philip Dorsett (NE)  | +350 | Robert Woods (LAR)   | -300 |
|                      |      |                      |      |
| Julian Edelman (NE)  | -300 | Rob Gronkowski (NE)  | +185 |
| Rob Gronkowski (NE)  | +200 | Brandin Cooks (LAR)  | -280 |
|                      |      |                      |      |
| Julian Edelman (NE)  | -500 | Rob Gronkowski (NE)  | -550 |
| Chris Hogan (NE)     | +300 | Tyler Higbee (LAR)   | +325 |
|                      | .000 | Deb Oreelroughi (NE) | 000  |
| Philip Dorsett (NE)  | +350 | Rob Gronkowski (NE)  | -250 |
| Robert Woods (LAR)   | -600 | Josh Reynolds (LAR)  | +170 |
| Philip Dorsett (NE)  | +325 | Rob Gronkowski (NE)  | -250 |
| Brandin Cooks (LAR)  | -550 | Chris Hogan (NE)     | +170 |
|                      | -000 |                      | '1/0 |





# **SB Player Props**



|                     |      |   | Most Receiving Yards | S            |
|---------------------|------|---|----------------------|--------------|
| Chris Hogan (NE)    | +300 |   | Julian Edelman (NE)  | -3 (-120)    |
| Robert Woods (LAR)  | -500 |   | Brandin Cooks (LAR)  | +3 (-120)    |
|                     | 075  |   |                      |              |
| Chris Hogan (NE)    | +275 |   | Julian Edelman (NE)  | -59.5 (-120) |
| Brandin Cooks (LAR) | -450 | h | Tyler Higbee (LAR)   | +59.5 (-120) |
|                     |      |   |                      |              |
| Chris Hogan (NE)    | -250 |   | Julian Edelman (NE)  | -40.5 (-120) |
| Tyler Higbee (LAR)  | +170 |   | Josh Reynolds (LAR)  | +40.5 (-120) |
|                     |      | A |                      |              |
| Chris Hogan (NE)    | -120 |   | Julian Edelman (NE)  | -47.5 (-120) |
| Josh Reynolds (LAR) | -120 |   | Philip Dorsett (NE)  | +47.5 (-120) |
|                     |      |   |                      |              |
| Robert Woods (LAR)  | -130 |   | Julian Edelman (NE)  | -29.5 (-120) |
| Brandin Cooks (LAR) | -110 |   | Rob Gronkowski (NE)  | +29.5 (-120) |
|                     |      |   |                      |              |
| Robert Woods (LAR)  | -800 |   | Julian Edelman (NE)  | -42.5 (-120) |
| Tyler Higbee (LAR)  | +500 | R | Chris Hogan (NE)     | +42.5 (-120) |
|                     |      |   |                      |              |
| Robert Woods (LAR)  | -500 |   | Philip Dorsett (NE)  | +47.5 (-120) |
| Josh Reynolds (LAR) | +300 |   | Robert Woods (LAR)   | -47.5 (-120) |
|                     |      |   |                      |              |
| Brandin Cooks (LAR) | -700 |   | Philip Dorsett (NE)  | +44.5 (-120) |
| Tyler Higbee (LAR)  | +400 |   | Brandin Cooks (LAR)  | -44.5 (-120) |
|                     |      | _ |                      |              |
| Brandin Cooks (LAR) | -450 |   | Philip Dorsett (NE)  | -11.5 (-120) |
| Josh Reynolds (LAR) | +275 |   | Tyler Higbee (LAR)   | +11.5 (-120) |
|                     |      | _ |                      |              |





# **SB Player Props**



| Most Receiving Yards |                       |                     |              |
|----------------------|-----------------------|---------------------|--------------|
| Philip Dorsett (NE)  | +7.5 (-120)           | Chris Hogan (NE)    | +39.5 (-120) |
| Josh Reynolds (LAR)  | -7.5 (-120)           | Brandin Cooks (LAR) | -39.5 (-120) |
|                      |                       |                     |              |
| Philip Dorsett (NE)  | +18.5 (-120)          | Chris Hogan (NE)    | -17.5 (-120) |
| Rob Gronkowski (NE)  | -18.5 (-120)          | Tyler Higbee (LAR)  | +17.5 (-120) |
|                      |                       |                     |              |
| Philip Dorsett (NE)  | +5.5 (-120)           | Chris Hogan (NE)    | PK (-105)    |
| Chris Hogan (NE)     | -5.5 (-120)           | Josh Reynolds (LAR) | PK (-135)    |
|                      | 00 5 ( 100)           |                     | 0 ( 100)     |
| Rob Gronkowski (NE)  | +29.5 (-120)          | Robert Woods (LAR)  | -3 (-120)    |
| Robert Woods (LAR)   | -29.5 (-120)          | Brandin Cooks (LAR) | +3 (-120)    |
|                      |                       |                     |              |
| Rob Gronkowski (NE)  | +26.5 (-120)          | Robert Woods (LAR)  | -59.5 (-120) |
| Brandin Cooks (LAR)  | -26.5 (-120)          | Tyler Higbee (LAR)  | +59.5 (-120) |
|                      |                       |                     |              |
| Rob Gronkowski (NE)  | -30.5 (-120)          | Robert Woods (LAR)  | -40.5 (-120) |
| Tyler Higbee (LAR)   | +30.5 (-120)          | Josh Reynolds (LAR) | +40.5 (-120) |
|                      |                       |                     |              |
| Rob Gronkowski (NE)  | -11.5 (-120)          | Brandin Cooks (LAR) | -56.5 (-120) |
| Josh Reynolds (LAR)  | +11.5 (-120)          | Tyler Higbee (LAR)  | +56.5 (-120) |
|                      | 11 5 ( 100)           |                     | 075 ( 100)   |
| Rob Gronkowski (NE)  | -11.5 (-120)          | Brandin Cooks (LAR) | -37.5 (-120) |
| Chris Hogan (NE)     | +11.5 (-120)          | Josh Reynolds (LAR) | +37.5 (-120) |
|                      | . <b>/</b> 0 E ( 100) | Tuloullinhoo (LAD)  | .10 Γ ( 100) |
| Chris Hogan (NE)     | +42.5 (-120)          | Tyler Higbee (LAR)  | +19.5 (-120) |
| Robert Woods (LAR)   | -42.5 (-120)          | Josh Reynolds (LAR) | -19.5 (-120) |



